Comparable data 28 countries

Detailed case studies

Insight on How to Treat Hard and Easy to Verify Incomes

DIRECTIONS IN DEVELOPMENT

GMI formula and balances to strike

Human Development

Fargeting Costs: Conceptual treatment, methods, data

Income Support for the Poorest

A Review of Experience in Eastern Europe and Central Asia

Emil Tesliuc, Lucian Pop, Margaret Grosh, and Ruslan Yemtsov

Illustrations of cutting edge work on MIS and



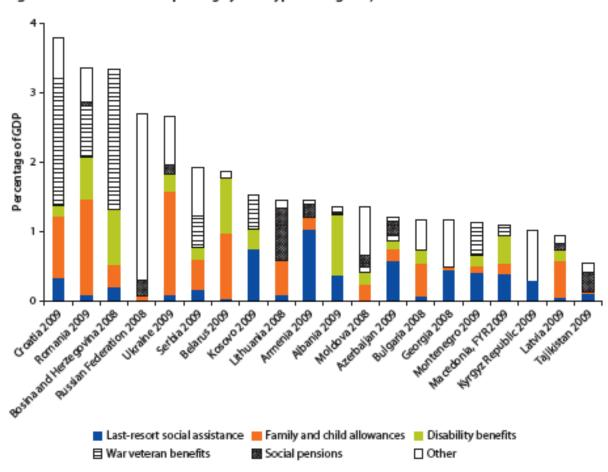
THE WORLD BANK

Chapter Guide

Introduction The Role of LRIS in ECA Institutions and Rules Eligibility Benefits and requirements Accountability (MIS, EFC) **Administrative Costs Lessons and Conclusions**

In ECA LRIS Spending is Small, has small but variable role within social assistance

Figure 2.1 Social Assistance Spending by Main Types of Programs, 2008–09

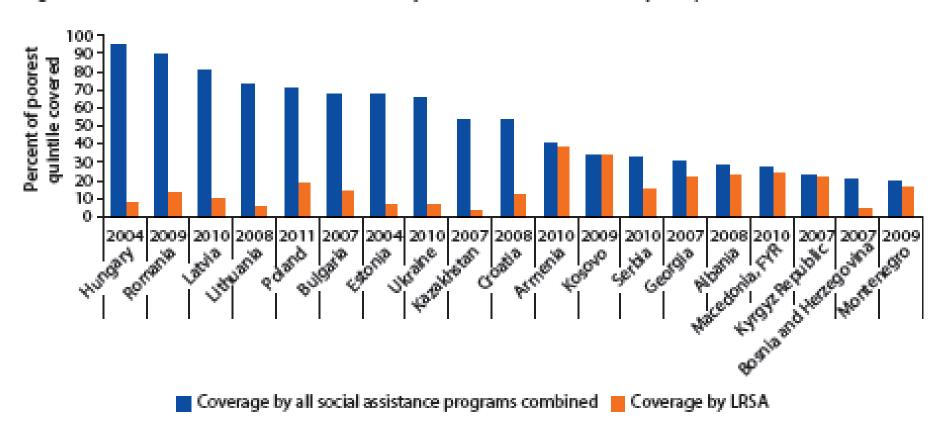


Source: Europe and Central Asia Social Protection Expenditure and Evaluation Database (SPeeD), World Bank, Washington, DC, http://intranet...worldbank.org/WBSITE/INTRANET/INTCOUNTRIES/INTECA/INTOFFVICEPRE/0, content/MDK:23170361~pagePK:64168332~piPK:64168299~theSite PK:4381828.00.html.

Mote: Data from Russian regions cannot be disaggregated and are represented as "other," but last-resort income support constitutes a sizable share of this aggregate. GDP = gross domestic product.

Coverage of LRIS is very low, even among the poor

Figure 2.3 Share of Poorest Quintile Covered by All Social Assistance and by LRIS, Latest Data Available

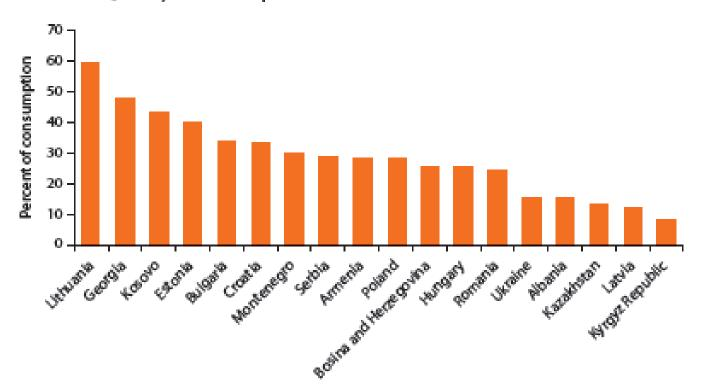


Source: Calculations based on Eastern Europe and Central Asia Social Protection Expenditure and Evaluation Database (SPeeD), World Bank, Washington, DC (see figure 2.1).

Note: For the list of program names see table 2.1. LRIS = last-resort income support; LRSA = last-resort social assistance.

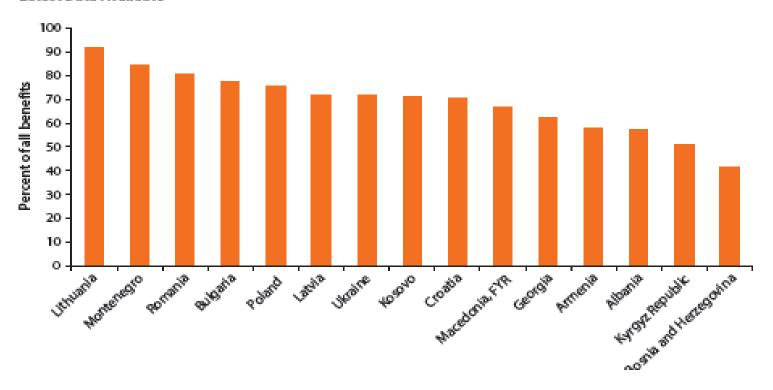
Generosity is Mostly Moderate to Low

Figure 2.6 Benefits as a Share of Post transfer Consumption of Beneficiary Households in the Poorest Quintile, Eastern Europe and Central Asia



Incidence is Highly Progressive, though there is room to improve

Figure 2.4 Share of LRIS Benefits Going to the Poorest Quintile in Eastern Europe and Central Asia, Latest Data Available

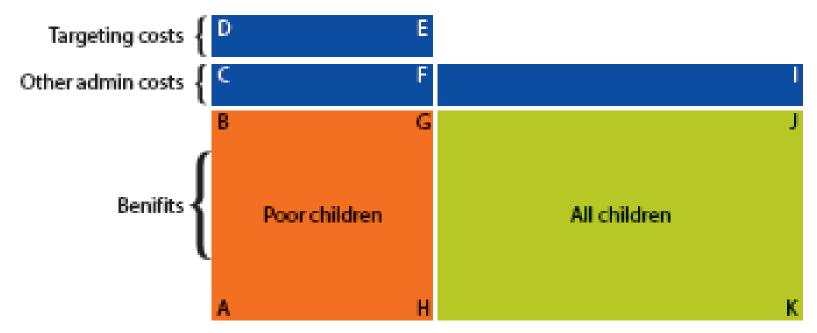


Means Testing is the Predominate Targeting Method for LRIS in ECA

Targeting Requires Administration

- Compared to universal programs, targeted programs will have
 - higher administrative costs as share of total costs
 - but lower total costs

Illustration of Costs for Targeted or Universal Child Allowance



Despite the programs' complexity, administrative costs in ECA's LRIS are not so high

Table 7.2 Administrative Costs of LRIS

	Albania	Armenia	Bulgaria	Bulgaria	Kyrgyz	Lithuania	Romania	Romania
	2005	2006	2004	2007ª	Republic 2006	2005	2003 ^b	2005
Total program cost (%) Of which (%)	100	100	100	100	100	100	100	100
Benefits	92.8	97.8	90.1	83.8	90.7	93.5	89.1	92.9
Total administrative cost	7.2	2.2	9.9	16.2	9.3	6.5	9.9	7.1
Cost-transfer ratio	0.078	0.023	0.109	0.193	0.103	0.069	0.109	0.077

Source: Based on World Bank administrative costs surveys.

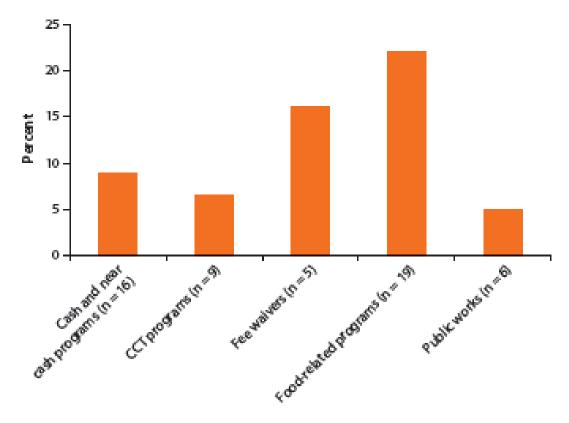
Motor This table is based on a series of country surveys of administrative costs developed by the authors. LRIS = last-resort income support a. In Bulgaria, the survey was implemented using the same methodology in 2004 and 2007.

b. In Romania, a similar survey was implemented in 2003, but without taking into account the administrative costs at the central level. The cost-transfer ratio of 9.9 percent in 2003 is slightly underestimated.

And compare well internationally

Figure 7.1 Share of Administrative Costs in Program Budget

Median value by type of program, selected programs



Source: Grosh et al. 2008.

Note: OCT = conditional cash transfer; n = number.

Income is Complex and Some is Hard to Verify

Table 4.1 Types of Incomes Included in the Comprehensive, Economic Definition of Income

Easy to

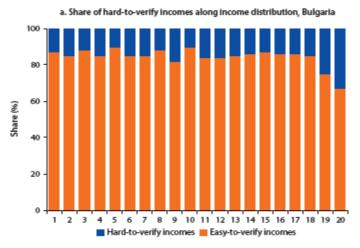
Hard to

Type of income	Definition				
Income from wage employment	Wage income in cash or in kind, including from seasonal and occasional work				
_	Bonuses				
Nonfarm self-employment income	Earnings in cash or in kind from sale of output*				
Farm and agricultural income	Earnings from the sale of crops*				
	Earnings from the sale of processed crop products*				
	Earnings from the sale of animal products*				
	Consumption of self-produced food*				
Income from transfers	Social insurance pensions				
	Unemployment benefits				
	Social assistance and noncontributory benefits in cash or in kind (child allowances, disability benefits, and so on)				
	Scholarships				
	Private interhousehold transfers in cash and in kind, remittances				
	Charity				
Income from capital and assets	Income from renting out dwellings, land, equipment, and consumer durable goods				
	Interest on savings, dividends				
	Revenue from sale of land, livestock, buildings, and durable goods				
Otherincome	Income from lottery and gambling				
	Other				

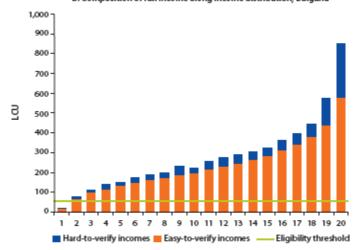
Empirics on Hard and Easy to Verify Income

Bulgaria

Figure 4.1 Composition of Household Income over the Welfare Distribution

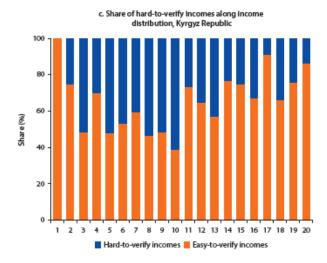


b. Composition of full income along income distribution, Bulgaria

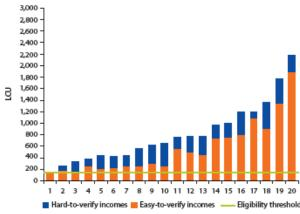


Kyrgyz Republic

Figure 4.1 Composition of Household Income over the Welfare Distribution (continued)

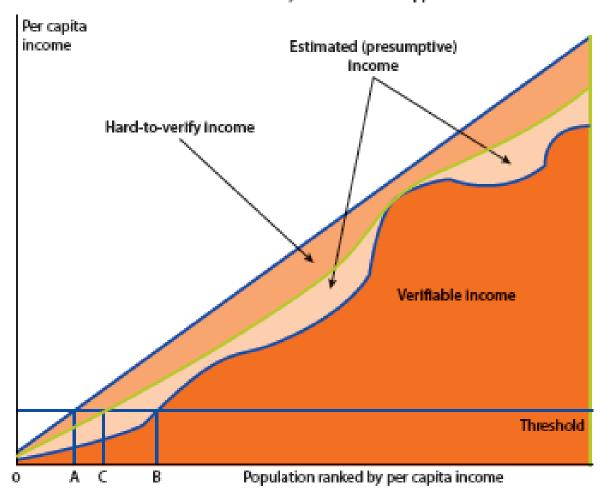






Imputations Often Used to Impute Hard to Verify Income

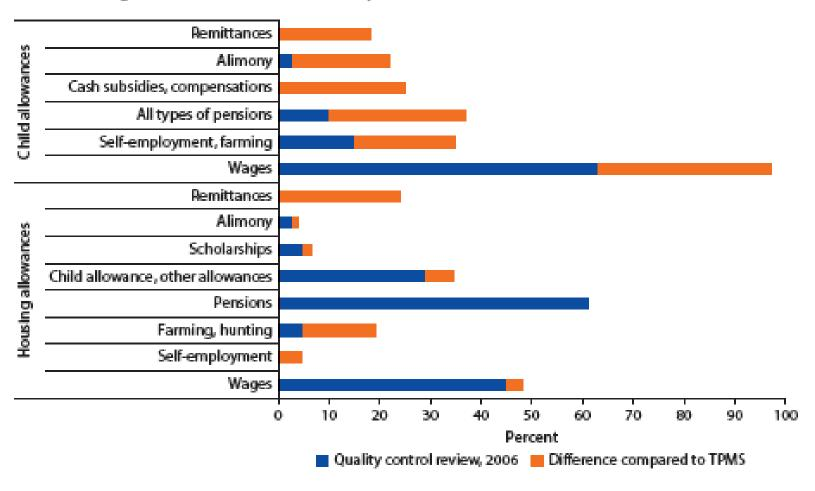
b. Income test under hybrid means test approach



Source: Tesliuc, Leite, and Petrina 2009.

Household do Under-Report Incomes

Figure 4.3 Share of Beneficiaries Reporting a Certain Type of Income in Their Application for a Social Assistance Program versus in a Household Survey



Document name

Identification

Application statement

Certificate of family composition, number of family members

Marriage certificate

Bill of divorce

Birth certificate for children under age 2 years and from ages 2–8 years

Certificate of disability (I, II, III group)

Certificate from place of learning for students up to age 23 years

Confirmation of orphanage (one-side, two-side)

Certificate of the status of unemployment

Confirmation on being an aged pensioner

Confirmation on being pregnant (up to 20

weeks)

Confirmation of being single, disabled pensioner

Certificate on salary amount

Certificate of size of pension (labor, social, and so on)

Certificate of size and type of land, amount of livestock in peasant farm or in personal homestead land

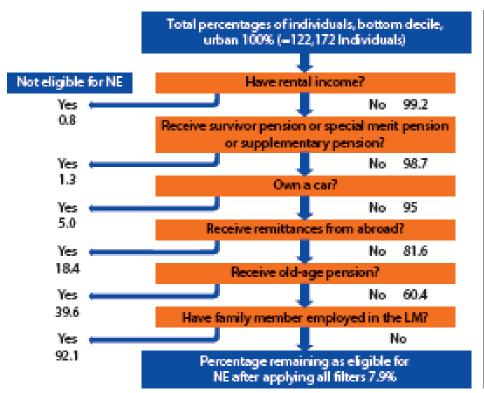
Documentation or Cross-Checks Useful

Linking different government data sets can reduce costs to government and to household of verifying family status and incomes

Filters Sometimes Used in Targeting, Often Producing High Errors of Exclusion

Figure 84.4.1 The Effect of Filters in Excluding the Urban Poor (Bottom 10 percent) in Ndihma Ekonomike, Albania

Percent.



Filter	Percent
Have rental income	8.0
Receive survivor pension or special merit pension or supplementary pension	0.4
Own a car	3.7
Receive remittances from abroad	14.9
Receive old-age pension	25.9
Have family member employed in the LM (formal or informal)	81.8

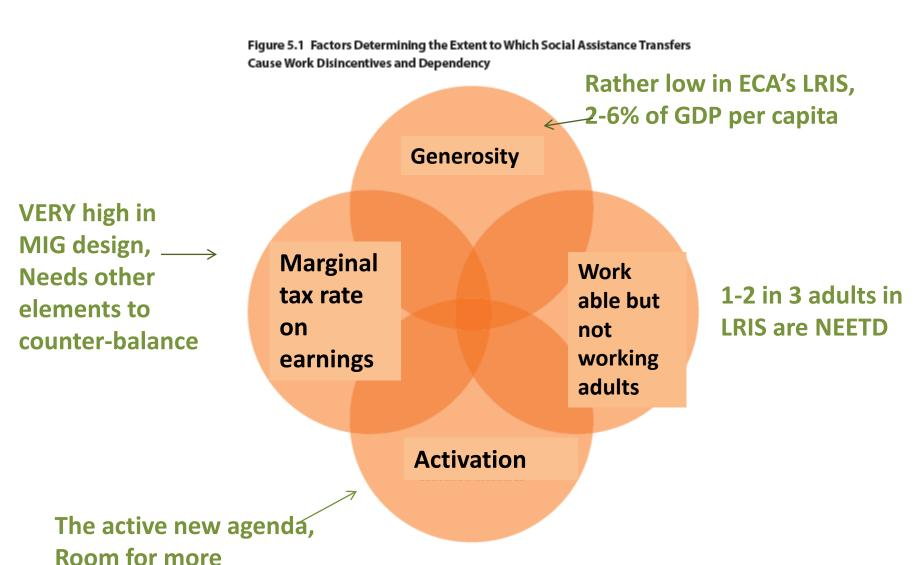
Source: Reproduced from World Bank 2010.

Note: The figure indicates the cumulative effect of the one-off filters in excluding individuals in the bottom decile in urban areas. The percentages present the exclusionary impact of each filter individually. NE = Ndihma Ekonomike.

Guaranteed Minimum Income Benefit Formulae

- Gap formulae used, often with adjustments for various other factors
- Should get most poverty reduction per \$ spent
- But is complex
- And may discourage work effort
 - Evaluation evidence fairly scarce

Controlling Disincentives Effects is A Balancing Act



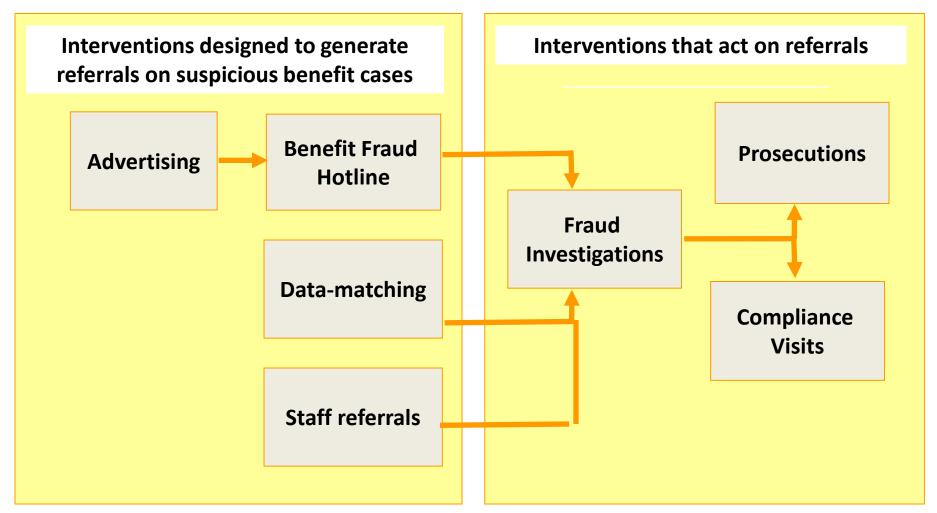
Eligibility Thresholds Need to be Kept Up-to-Date

Erosion of thresholds over time has been an important factor in shrinking programs

Thresholds should be:

- At least indexed to inflation
- Consider linking to a concept that reflects living standards
 - share of average labor earnings or
 - share of median income

Extra Attention Needed for Controlling Error and Fraud, due to complexities of MT and GMI



MIS is the backbone of it all

- Rudimentary paper-based MIS has been sufficient for basics
- More sophisticated MIS allows:
 - Cross-checking for verification of incomes and better targeting
 - Underpins profiling for control of error and fraud
 - Can allow phased benefit reduction and linkages to activation programs to counter disincentive effects
 - Allows linkages among programs for more integrated and effective social protection
- Is at the core of the active 'modernization' agenda

Big Messages

For ECA

- LRIS programs are effective
- But in many countries are too small, there are sound reasons for them to play a larger role in social policy
- The active agenda of reform is still alive with various countries moving to 'best practice' in some aspects of implementation, such as targeting, MIS, control of error and fraud, activation – and others yet to adapt them

For Rest of the World

- Means or hybrid means testing is feasible in economies with sizable informal sector and reasonable administrative capacity
- We would not recommend the GMI formula
- These cases discussed add to wider know-how on many other issues